



# Sustainab-ITALY: the Italian proposals for a greener future

Panel 1: Italian innovations in Renewable Energy, Waste Recycling,
Sustainable Constructions and Hydrogen Solutions

Dubai, December 6th 2023

Mariarosaria Fragasso, Director of International Affairs
Federazione ANIE

**Italian Electrical Engineering and Electronic Industry** 





**ANIE**, with over **1,100** Member Companies, has being representing the **Italian Electrical Engineering and Electronic Industry** for over 70 years.

#### The ANIE Industry in figures:



#### **Final markets of destination:**





III RI

TECHNOLOGIES FOR BUILDING

TECHNOLOGIES FOR INFRASTRUCTURES AND TRANSPORTS





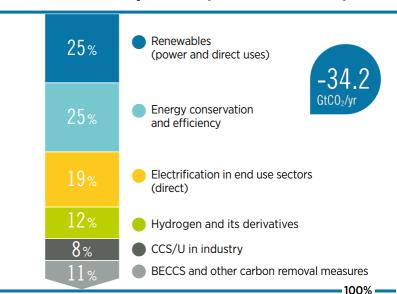
TECHNOLOGIES FOR INDUSTRY



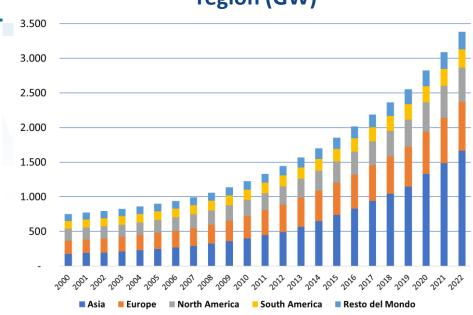




# Six technological avenues to reduce emissions by 2050 (1.5° Scenario)



# Installed renewable capacity by region (GW)



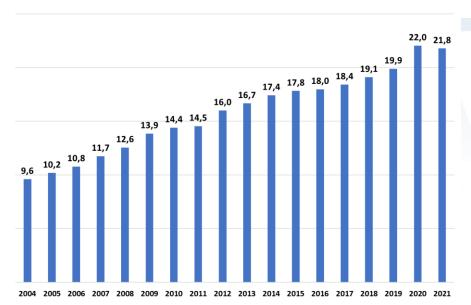
Source: IRENA







# Renewable energy sources (% in final energy consumption)



2030 Targets



	Reduction of CO2 emissions	Renewable energy sources
Clean Energy Package	-40%	32%
FitFor55	-55%	40%
RePowerEU	-55%	45%

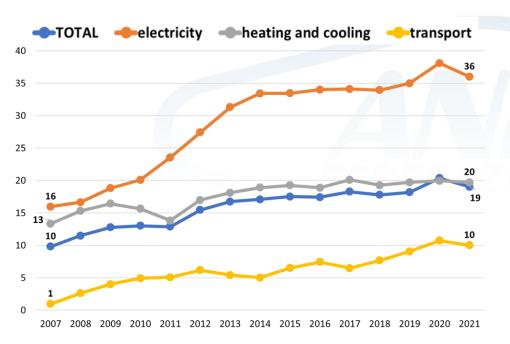
Source: Eurostat







# Renewable energy sources (% in final energy consumption)







Reduction of CO2 emissions		Renewable energy sources	Renewable energy sources (in electricity)	
PRESENT NECP	-40%	30%	55%	
FUTURE NECP	-55%	40%	65%	

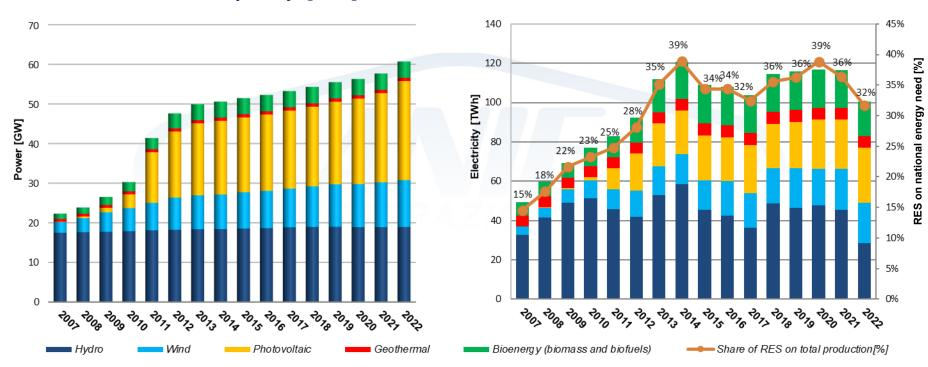
Source: Eurostat





### **RES Power Capacity [GW]**

### **Gross Electricity production from RES [TWh]**



Source: ANIE processing on Terna data







#### Statistical data

	2020	2021	2022	2021/2020	2022/2021
	million euro – values at current prices			annual rate of change	
TURNOVER	4.580	5.226	7.325	14,1	40,2
EXPORT	2.349	2.718	3.129	15,7	15,1
SHARE OF EXPORTS IN TURNOVER	51,3%	52,0%	42,7%		

Source: ANIE

# **Exports value - % share by macro areas of destination**

	2020	2021	2022
Europe of which	56,5	57,0	57,9
European Union	45,2	46,3	48,0
Other European Countries	11,3	10,7	9,9
Africa	3,7	3,2	2,4
America	25,2	26,2	26,6
Asia of which	13,4	12,5	11,9
Middle East	3,6	2,9	2,8
Central Asia	2,1	2,0	2,1
Far East	7,8	7,6	7,1
Australia and Oceania	1,2	1,2	1,3

Source: ANIE processing on ISTAT data







### **Electromechanical technologies**

BILLION EUROS OF TOTAL TURNOVER

SHARE OF EXPORTS IN TOTAL TURNOVER 53%

97,000

**EMPLOYEES** 

R&D EXPENDITURE ON TOTAL TURNOVER 4%

2° place
in Europe for the
industrial production

Source: ANIE, year 2022

...technologies, components and systems for



Power generation Power transmission Power distribution







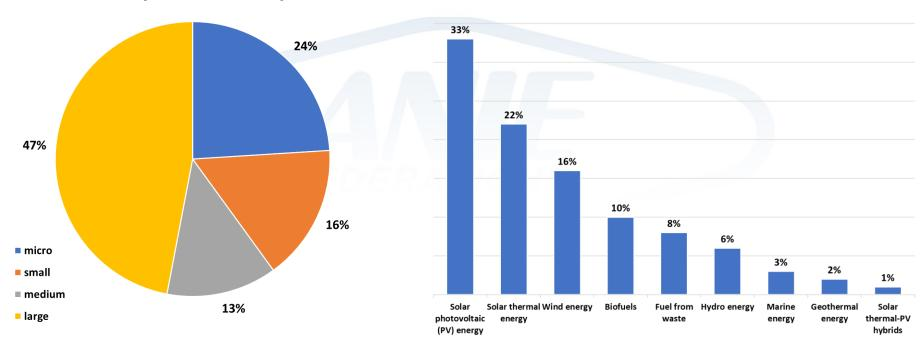




### Italian patents for RES technologies...

## ...by size of entreprise

# ...by field of technology



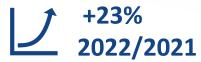




# Italian Export of Electromechanical Technologies to UAE in 2022



220 million euros



Source: ANIE processing on ISTAT data

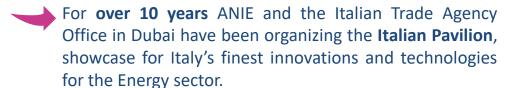


### 16-18 April 2024 | Dubai World Trade Centre













# **THANK YOU**

www.anie.it





