

INDONESIA

updates: Performance and Outlook



Invest in remarkable indonesia Invest in indonesia Invest in remarkable indonesia Invest in remarkable indonesia Invest i

Invest in remarkable indonesia Invest in indonesia Invest in remarkable indonesia Invest in remarkable indonesia Invest in

indonesia remarkable indonesia



invest in remarkable

able indonesia Invest

Jakarta, 7 May 2013

Deputy Chairman For Investment Climate Development



Outline

I. Economic and Investment Performance

II. Investment Policies

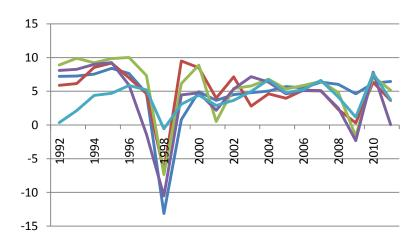


I. Economic and Investment Performance

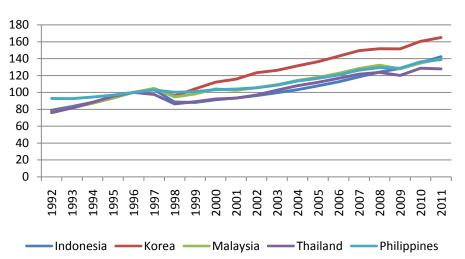
Sound Economy: Maintaining the pace of growth.



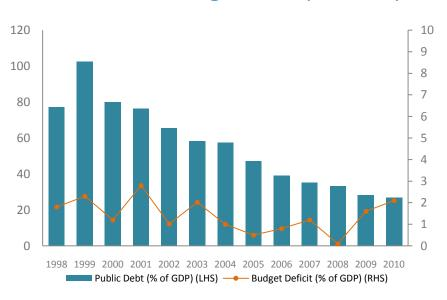
GDP growth rates (%)



Real GDP per capita (1996=100)



Public Debt and Budget Deficit (% of GDP)



Indonesian economy grew by 6.5% in 2011, and 6.3% in 2012. It is currently the second fastest growing economy among G20 members.

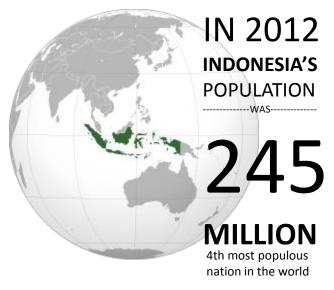
Indonesia is fiscally and monetarily more sound compared to some European countries.

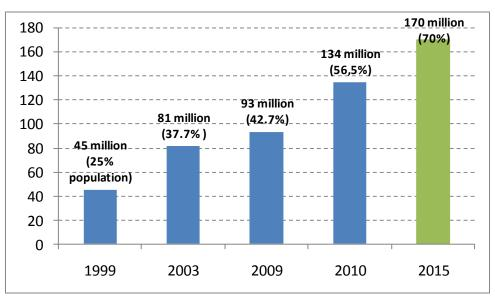
Source: CEIC

Indonesia Population

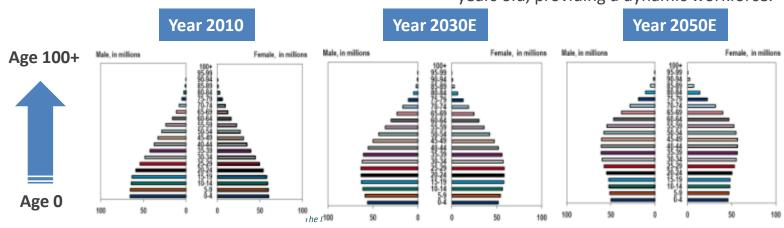


High Expectation of Growth IN MIDDLE TO HIGH CLASS INCOME (EXPENDITURE PER CAPITA US\$2-US\$20/DAY)





Of the 245 million people in Indonesia, over 60% of the population is under 39 years old, providing a dynamic workforce.



International Credit Ratings: Indonesia Snares Investment Grade





Apr 2013

BB+ / STABLE

1 Notch closer to Investment Grades

"The rating reflects continuing improvement in the government's balance sheet and external liquidity, against a backdrop of a resilient economic performance and cautious fiscal management."



Aug 2011

BBB / STABLE

Investment Grades

"this ratings affirmation reflects the country's sustainable economic growth outlook underpinned by solid domestic demand, alleviated public debt burden brought by prudent fiscal management, and reinforced resilience to external shocks stemming from accumulated foreign exchange reserves and an improved external debt management capacity."

FitchRatings

Dec 2011

BBB-/STABLE

Investment Grades

"The rationale behind the upgrade is improved economic performance, strengthened external liquidity, low and declining public debt ratios, and a prudent overall macro policy framework. Rapid progress in tackling structural weaknesses combined with sustained economic growth in line with or better than Fitch's projections without a build-up of external imbalances or a severe inflation shock would enhance Indonesia's economic and sovereign credit fundamentals and exert upward pressure on the rating."

MOODY'S INVESTORS SERVICE

Jan 2012

Baa3/STABLE

Investment Grades

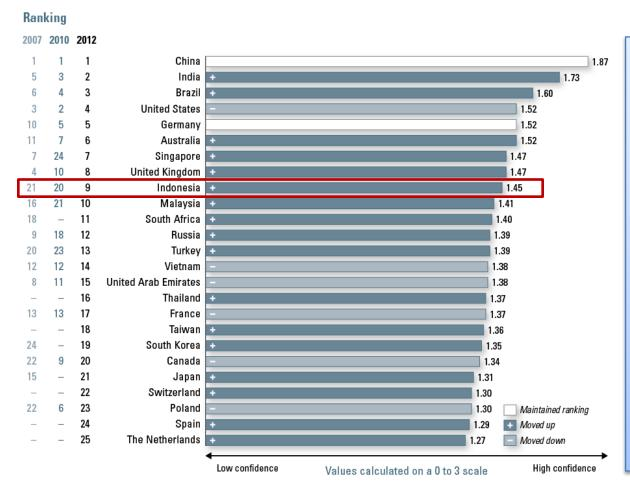
"Indonesia's cyclical resilience to large external shocks points to sustainably high trend growth over the medium term. A more favorable assessment of Indonesia's economic strength is underpinned by gains in investment spending, improved prospects for infrastructure development following key policy reforms, and a well-managed financial system."



Investment Climate: the world embrace Indonesia's economic performance

Figure 1

The A. T. Kearney Foreign Direct Investment Confidence Index, 2012



- Foreign The Direct Investment Confidence Index is a global survey held by A. T. Kearney. This index gives unique picture of prospects for international investment flows. Following are the major findings of the 2012 FDI Confidence Index, which is based on a survey of more than 200 executives from 27 17 industry countries and sectors.
- ☐ Indonesia made significant gains as a destination for foreign direct investment (FDI), moving from 20th place in 2010 to 9th place in its recent survey.

Source: A.T. Kearney Foreign Direct Investment Confidence Index®, 2012

Investment Climate: the world embrace Indonesia's economic performance



World Investment Prospects Survey 2012 - 2014 "the most attractive economies for the location of FDI"

NIC	Countries	Ratings (Period of Year)						
No	Countries	2010-2012	2012-2014					
1	China	1	1					
2	USA	4	2					
3	India	2	3					
4	Indonesia	9	4					
5	Brazil	3	5					
6	Australia	13	6					
7	United Kingdoms	7	6					
8	Jerman	10	8					
9	Rusia	5	8					
10	Thailand	10	8					
s/d								
193								

"Indonesia was ranked 4th as major destination for FDI. "

This result was based on UNCTAD survey whose respondents are executives of Transnational Corporations (TNC) from developed and/or developing countries.

UNCTAD consists of 193 member economies or countries.

Source: World Investment Prospects Survey 2012 – 2014 UNCTAD



Taiwan Research, 2013

Table 11-1

CEOs Most Favor China, Indonesia,Vietnam

Which Asian countries do you favor and regard worth investing in? (Multiple answers allowed) (Unit: %)

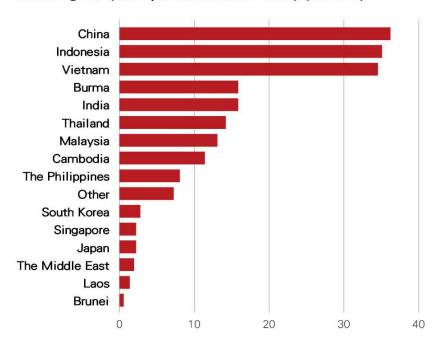
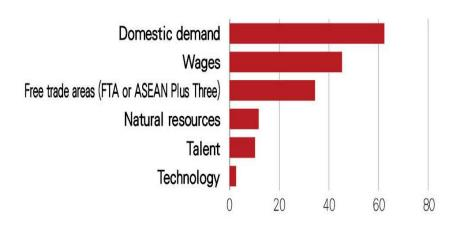


Table 11-2

CEOs More Lured by Domestic Demand

What is your main reason for favoring certain Asian countries? (Multiple answers allowed) (Unit: %)



Investment Climate: *FDI Destination Countries for Japan Investors*



Rank	2005	2006	2007	2008	2009	2010	2011	2012
1	China	China	China	China	China	China	China	China
2	India	India	India	India	USA	India	India	India
3	Thailand	Vietnam	Vietnam	Vietnam	Thailand	Vietnam	Thailand	Indonesia
4	Vietnam	Thailand	Thailand	Russia	Eropa Timur	Thailand	Vietnam	Thailand
5	USA	USA	Russia	Thailand	Taiwan	Brazil	Indonesia/ Brazil	Vietnam
6	Russia	Russia	USA	Brazil	Hongkong	Indonesia	-	Brazil
7	Korea	Brazil	Brazil	USA	Singapore	Russia	Russia	Mexico
8	Indonesia	Korea	Indonesia	Indonesia	Korea	USA	USA	Rusia
9	Brazil	Indonesia 🖊	Korea	Korea	Malaysia	-	Malaysia	USA
10	Taiwan	Taiwan	Taiwan	Taiwan	Indonesia	Malaysia/ Taiwan	Taiwan	Myanmar

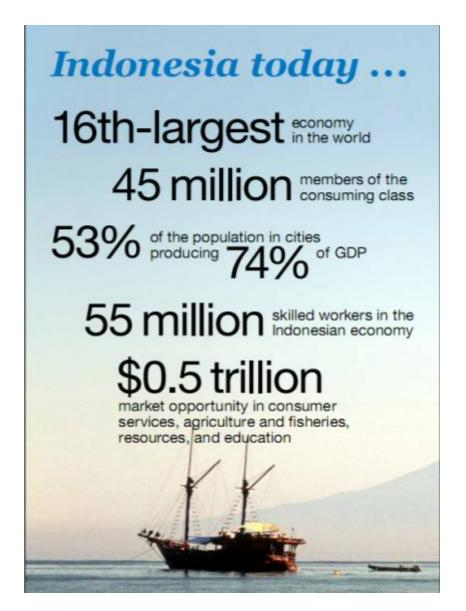
Fast progressing Indonesia surged to the third rank this time.

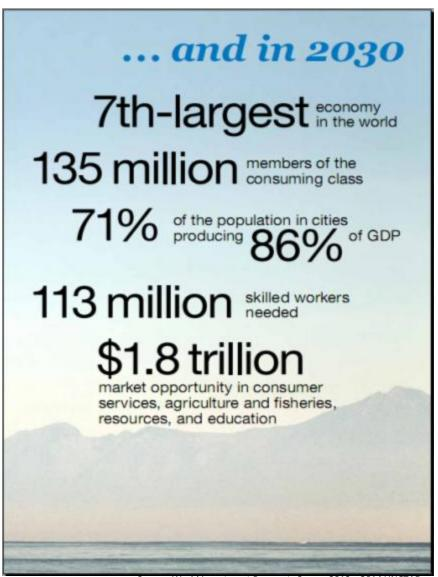
In this survey, Indonesia was cited by 215 companies as a promising country, having attained the third rank. In contrasts to 41 responded companies in FY2008, the country was appreciated by five times the number of companies. The point of Indonesia which is most highly expected is the **growth potential of the local market, which is regarded as promising by a wide spectrum of industries**.

Source: Japan Bank for International Cooperation (JBIC) 2013

McKinsey Report (The Archipelago Economy: Unleashing Indonesia's Potential)







Source: World Investment Prospects Survey 2012 – 2014 UNCTAD

Investment Realization Target (Strategic Planning BKPM 2010 – 2014)



	2010	2011	2012	201	3
REALIZATION					Δ
FDI	147,9 T	175,3 T	221,0 T (US\$ 24.5 M)	272,6 T (US\$ 30.2 M)	23,3 %
DDI	60,6 T	76,0 T	92,2 T (US\$ 10.2 M)	117,7 T (US\$ 13.1 M)	27,6 %
TOTAL	208,5 T	251,3 T	313,2 T (US\$ 34.7 M)	390,3 T (US\$ 43.3 M)	24,6 %

2010-2012: Investment realization

2013: Investment target as Strategic Planning BKPM 2010-2014

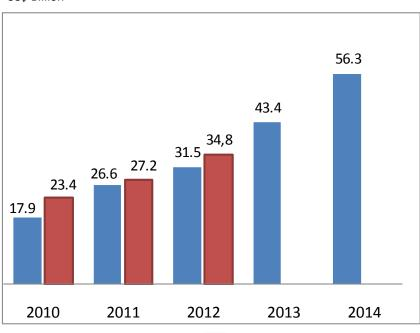
 Δ : Investment realization target of 2013 to investment realization performance of 2012

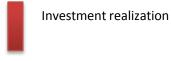
Investment Target

D

INVESTMENT REALIZATION AND TARGET

US\$ Billion



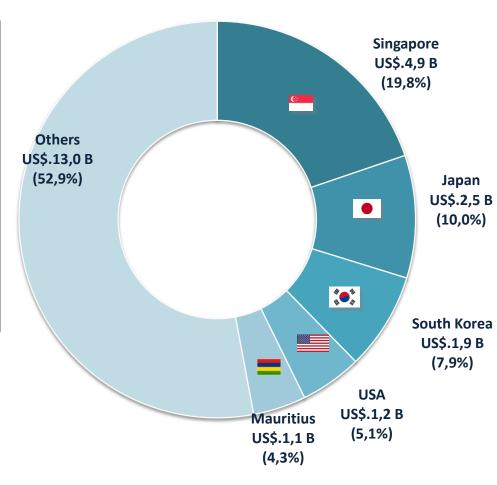


Investment target

Description:

- In 2010, the realization of investment reached 130.2% of 2010 target
- In 2011, the realization of investment reached 104.7% of 2011 target
- In 2012, the realization of Investment reached 124.6% of 2012 target

Investment Realization 2012 Based on Countries



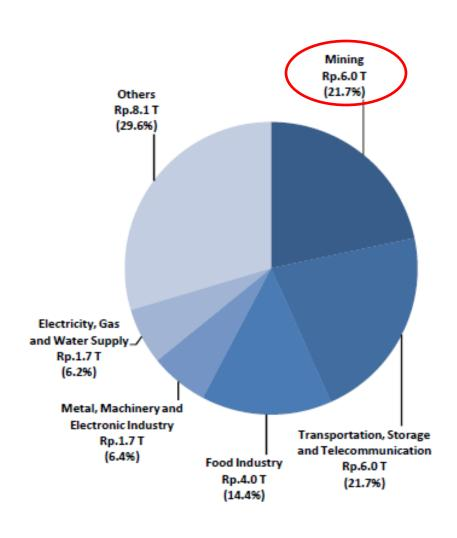
Sources: BKPM, 2011

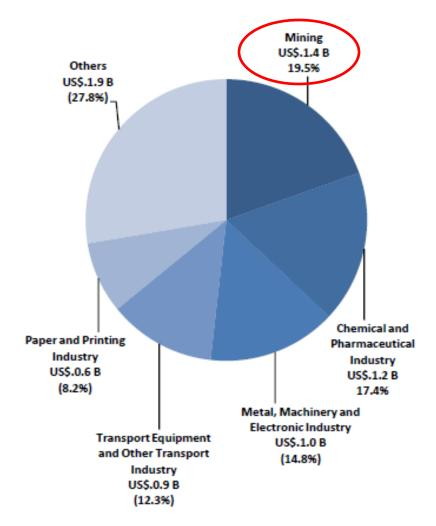
Investment Realization of January – March 2013: Based on Sectors



Domestic Direct Investment

Foreign Direct Investment





Investment Realization of January – March 2013: Based on Sector

V

Domestic Direct Investment

NO	BUSINESS FIELDS	PROJECTS	INVESTMENT (Rp. Miliar)
1	Mining	22	5.971,0
2	Transport, Storage & Communication	26	5.970,5
3	Food Industry	81	3.978,9
4	Metal, Machinery & Electronic Industry	28	1.769,7
5	Electricity, Gas & Water Supply	10	1.725,3
6	Chemical and Pharmaceutical Industry	33	1.522,0
7	Real Estate, Ind. Estate & Business Activities	7	1.450,0
8	Non Metallic Mineral Industry	15	1.288,2
9	Food Crops & Plantation	57	1.259,7
10	Paper and Printing Industry	20	956,1
11	Textile Industry	22	811,9
12	Rubber and Plastic Industry	25	482,8
	Construction	7	101,0
	Hotel & Restaurant	16	53,4
15	Wood Industry	4	49,4
16	ransport Equip. Industry	6	39,6
	Other Industry	5	22,3
	Other Services	16	20,9
19	Livestock	5	15,5
20	Medical Preci. & Optical Instru, Watches & Clock Industry	1	5,5
21	Trade & Repair	26	3,9
	Forestry	-	-
23	Fishery	1	-
24	Leather Goods & Footwear Industry	1	-
	TOTAL	434	27.497,5
		Tho	Investment Coordinating

Foreign Direct Investment

Chemical and Pharmaceutical 90	lillion) 1.376,3
Chemical and Pharmaceutical 90	•
Chemical and Pharmaceutical 90	
2 Industry	1.228,2
3 Industry	1.041,9
Motor Vehicles & Other 49 Transport Equip. Industry	866,4
5 Paper and Printing Industry 20	579,3
6 Food Industry 156	405,5
7 Food Crops & Plantation 127	314,3
8 Textile Industry 42	234,3
9 Electricity, Gas & Water Supply 34	218,0
10 Trade & Repair 500	215,5
11 Other Services 263	137,3
12 Rubber and Plastic Industry 41	122,1
Real Estate, Ind. Estate & 79 Business Activities	116,7
Transport, Storage & 33 Communication	51,8
15 Hotel & Restaurant 107	31,2
16 Construction 28	30,7
17 Non Metallic Mineral Industry 25	30,0
18 Leather Goods & Footwear 19 Industry	25,4
19 Other Industry 37	18,1
20 Livestock 3	1,7
21 Forestry 11	1,4
22 Fishery 13	1,2
23 Wood Industry 5	0,9
Preci. & Optical Instru, Watches & Clock Industry	0,1
TOTAL 2.013	7.048,2

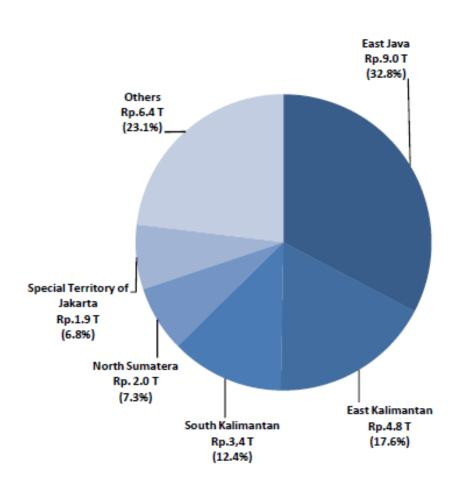
The Investment Coordinating Board of the Republic of Indonesia

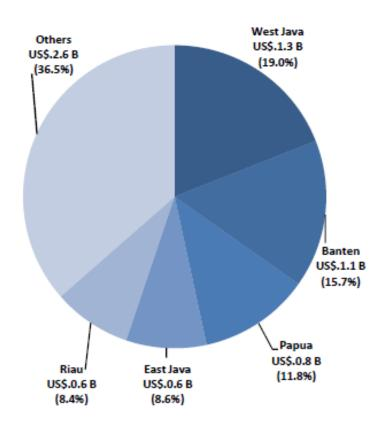
Investment Realization of January – March 2013: Based On Locations



Domestic Direct Investment

Foreign Direct Investment





Investment Realization of January – March 2013: Based on Location



Domestic Direct Investment

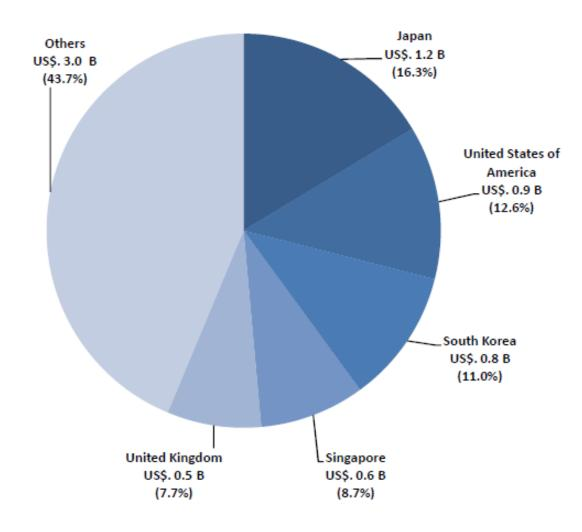
NO	LOCATION	PROJECTS	INVESTMENT (Rp. Miliar)
1	East Java	103	9.011,9
2	East Kalimantan	24	4.845,9
3	South Kalimantan	10	3.420,3
4	North Sumatera	7	1.991,0
5	Jakarta Capital Territory	44	1.872,8
6	Nanggroe Aceh Darussalam	19	1.522,1
7	Central Java	53	1.012,7
8	West Java	37	867,8
9	Banten	19	726,0
10	Central Kalimantan	32	676,7
11	South East Sulawesi	3	324,3
12	South Sumatera	11	281,9
13	West Kalimantan	13	202,7
14	Riau	2	149,4
15	West Sulawesi	1	132,2
16	North Maluku	1	82,4
17	South Sulawesi	9	78,0
	Central Sulawesi	2	43,9
19	North Sulawesi	5	43,6
20	West Papua	4	43,2
21	Bangka Belitung	1	28,2
	Bengkulu	1	27,6
23	Bali	5	25,0
	Special Region of Yogyakarta	1	15,1
25	West Nusa Tenggara	9	14,8
	Lampung	2	14,5
27	Riau Islands	9	13,9
_	Papua	1	13,7
	East Nusa Tenggara	1	10,3
	West Sumatera	3	5,8
	Jambi	-	-
	Gorontalo	-	-
33	Maluku	-	-
	TOTAL	434	27.497,5

Foreign Direct Investment

			TAIVECTMENT
NO	LOCATION	PROJECTS	INVESTMENT (Rp. Miliar)
1	West Java	239	1.339,2
_	Banten	143	1.109,3
	Papua	18	832,9
_	East Java	116	605,0
•		30	588,7
	Riau		•
_	Central Sulawesi	14	516,8
-	Jakarta Capital Territory	715	477,4
_	Central Java	47	241,4
_	West Nusa Tenggara	80	211,5
	North Sumatera South Sulawesi	51	175,3
		21 78	166,3
	East Kalimantan	_	136,3
	West Kalimantan	33	116,8
	South Sumatera	27	112,6
	Riau Islands	19	104,2
16	North Maluku	7	58,8
17	Central Kalimantan	67	48,5
18	Nanggroe Aceh Darussalam	18	40,4
19	South Kalimantan	38	36,6
20	North Sulawesi	36	19,1
	South East Sulawesi	23	17,8
	Jambi	12	16,4
	West Sumatera	20	15,2
	Bengkulu	6	13,2
25		83	11,1
	Bangka Belitung	12	10,9
	Lampung	11	7,5
	Special Region of Yogyakarta	15	7,0
	Maluku	13	5,0
	West Irian	11	4,7
	East Nusa Tenggara	6	2,2
	West Sulawesi	1	0,0
33	Gorontalo	3	-
.ccpux	TOTAL	2.013	7.048,2

Investment Realization of January – March 2013 : Based on Country of Origin





Realization January – March 2013: Based on Country of Origin



NO	Country of Origin	Project	INVESTASI (US\$. Million)
1	Japan	168	1.151,7
2	United States of America	44	885,7
3	South Korea	174	774,7
4	Singapore	331	616,0
5	United Kingdom	48	544,0
6	Netherlands	50	330,5
7	Malaysia	126	155,4
8	British Virgin Islands	58	151,1
9	Australia	70	134,5
10	Luxembourg	8	98,7
11	Switzerland	12	84,0
12	Canada	4	64,8
13	People's Republic of China	99	60,2
14	Jordan	2	52,6
15	Hong Kong (SAR)	55	45,9
16	France	21	42,1
17	India	33	29,7
18	Germany	24	20,5
19	United Arab Emirates	7	12,6
20	Mauritius	11	12,5
21	Belgium	9	8,1
22	_Taiwan	31	7,7
23	Thailand	13	7,7
24	Denmark	3	4,0
25	Turkey	7	4,0
26	Panama	1 4	3,9
27	Cayman Island	-	2,3
28	Italy	6	2,2
29	Puerto Rico	1	1,9
30	Spain	3	0,6
31	Saudi Arabia	3	0,4
32	Austria	4	0,2
33	Bulgarium	1	0,1
34	Slovenia	1	0,0
35	Czech Republic	1	0,0
36	Russia	3	0,0

NO	Country of Origin	INVESTASI (US\$. Million)	Project
37	The Philippines	5	-
38	Iran	1	-
39	Maldives	1	-
40	Pakistan	3	-
41	Yemen	1	-
42	Finland	1	-
43	Hungary	1	-
44	Poland	1	-
45	Cyprus	1	-
46	Slovakia	1	-
47	Sweden	4	-
48	Scotland	1	-
49	Argentina	1	-
50	Egypt	2	-
51	Seychelles	2	-
52	Joint Countries	6.811,77	1.164
	TOTAL	24.564,67	4.579



II. Investment Policies

Policies Supporting Investment Competitiveness



POLICIES SUPPORTING INVESTMENT COMPETITIVENESS

INVESTMENT GUIDELINES

- 1. Investment License Procedures
- 2. Standard Operating Procedures (SOP) for Investment License

INVESTMENT LAW

Law of the Republic of Indonesia Number 25 Year 2007 concerning Investments

NEGATIVE INVESTMENT LIST (NIL)

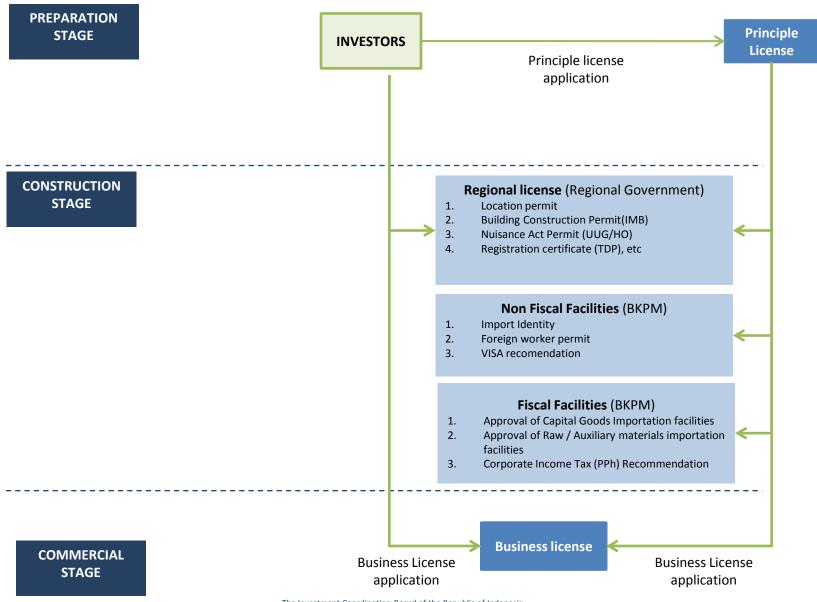
- 1. List of Limited Business Fields
- 2. Sample of Negative List of Investments

FISCAL INCENTIVES

- 1. Tax Allowance (Income tax reduction for investment in certain business and fields and/or certain region)
- 2. Import Duties Facilities: tax exemption for import machinery, goods and material for business activities with some condition
- 3. Tax Holiday: government provide tax exemption
- 4. Incentives by Regional Government



Investments Guidlines: Investment License Procedures







License Procedures				SOF	P (Days)			
<u> </u>	1	2	3	4	5	6	7	15
Registration of Investment								
Investment Principle License								
Permit of Investment Expansion								
Investment Principle amandement								
Foreign Company Representative Office Permit (KPPA)								
Business License								
Business License for Expansion								
Business License for Company Merger								
Business License amandement								
Producer Importer Identification Number (API-P)								
Approval for Facilities Exemption of Import Duty								
Corporate Income Tax (PPh) Recommendation								
Tax Holiday Recomendation								



LAW OF THE REPUBLIC OF INDONESIA NUMBER 25 OF 2007 CONCERNING INVESTMENTS

EQUAL TREATMENT

 Accord equitable treatment to domestic investors and foreign investors with due regard to the national interest

FREE TO REPATRIATE INVESTMENT & PROFIT

 Investors shall be granted the following rights to transfer and repatriate in foreign currencies

Investment Law No. 25 of 2007

BUSINESS SECTOR

• All business sectors or business types shall be open to investment activities, except for business sectors or business types that are declared to be closed and open with requirements.

INVESTMENT FACILITIES

- The Government shall grant facilities to investors who make investments
- Fiscal Facilities and Non Fiscal Facilities

INVESTMENT SERVICES

In order to coordinate the implementation of policies and investment services, the Investment Coordinating Board has the duty and function, among others, coordinate and implement the integrated one-stop service



Negative List of Investment- Presidential Regulation Number 36 Year 2010

List of Limited Business Fields

- Absolutely Closed Business Fields
- > Business Fields Open with conditions:
- a. Reserved for Micro, Small and Medium Enterprises and Cooperatives
 - b. Partnership (Joint Venture)
 - c. Foreign Ownership
 - d. Certain Location
 - e. Special Permit
 - f. 100% Domestic Ownership
 - g. Foreign Ownership as well as Location
 - h. Special Permit and Foreign Ownership
 - i. Special Permit and 100% Domestic Ownership
- j. Foreign Ownership Requirements and/or location for ASEAN Investors



Energy and Mineral Resources Sector

No.	Business fields	KBLI	Conditions										Details of Conditions				Remark
İ			a	Ъ	c	d	e	f	g	h	i	j	c	d	e	1	
1.	Power Plant (< 1 MW)	35101	4	-	-	-	-	-	-	-	-	-	-	-	-	a.	Reserved for
2.	Small Scale Power Plant (1-10	35101	-	٧	-	-	-	-	-	-	-	-	-	-	-		Micro, Small, Medium
	MW)																Enterprises and
3.	Operation and Maintenance	06202	-	-	1	-	-	-	-	-	-	,	-	Maximum 90%	-		Cooperatives
	Service of Geothermal Facility															ъ. с.	Partnership Foreign Capital
4.	Geothermal Drilling Service	06202	-	-	٧	-	-	-	-	-	-	-	-	Maximum 95%	-		Ownership
5.	Geothermal Power Plant	06202	-	-	V	-	-	-	-	-	-	-	-	Maximum 05%	-	d.	Certain location
6.	Oil and Gas Drilling Service	09100	-	-	1	-	-	-	-	-	-	-	-	Maximum	-	e. f.	Special license 100% local
	Offshore Outside of Eastern													95%			capital
	Indonesia Territory															g.	Foreign Capital
7.	•	09100			V		H	H	\vdash	\vdash	H	Н		Maximum		ł	and Location
1.	Oil and Gas Drilling Service on	09100	-	-	٧	-	-	-	-	-	-	-	-	95%	-		ownership
	Land															h.	Special license
8.	Operation and Maintenance	09100	-	-	1	-	-	-	-	-	-	-	-	Maximum	-	Ī	and foreign
	Service of Oil and Gas Facility													95%			capital
9.	Power Plant Maintenance and	35104	_	_	V	_	_	-	-	-	_	_	_	Maximum	_	i	ownership 100% local
	Operation Installation Service													95%		-	capital and
10.	Power Plant (> 10 MW)	35101	-	-	٧	-	-	-	-	-	-	-	-	Maximum	-	t	special license
					L.				L	L		Ш		95%		j.	Foreign capital
11.	Nuclear Power Plant	35101	-	-	٧	-	-	-	-	-	-	-	-	Maximum 95%	-		ownership

Sample of Business Fields Open with conditions



Transportation Sector

No.	Business fields	KBLI	Conditions										Deta	ails of Co	nditions	Remark
			a	Ъ	c	d	e	f	D.	h	i	j	С	d	e	
1.	Container Transportation	49431	-	-	1	-	-	-	-	-	-	-	Maximum			a. Reserved for,
													49%			Micro, Small,
																Medium
																Enterprises, and
2.	General Cargo Transportation	49431	_	_	V		L	L	┡	┡	┞	L	Maximum			Cooperatives
2.	General Cargo Transportation	49431	-	-	•	-	-	-	-	-	-	-	49%			b. Partnership
3.	Dangerous Cargo Transportation	49432	-	-	1	-	-	-	-	-	-	-	Maximum			c. Foreign Capital
										L			49%			Ownership
4.	Special Cargo Transportation	49432	-	-	٧	-	-	-	-	-	-	-	Maximum 49%			d. Certain location
5.	Heavy Equipment Transportation	49432	-	_	V	-	-	-	-	┢	-	L	Maximum			e. Special license
7.	reavy Equipment Transportation	45452				-	-	-	-	-	-		49%			f. 100% local capital
6.	Sea Transportation:					Г		Γ	Г	Г	Г	Γ				g. Foreign Capital
	- Domestic	50111	-	-	1	-	-	-	-	-	-	-	Maximum	-	-	and Location
		50112											49%			Ownership
		50113														h. Special license
																and foreign capital
		50131														i. ownership 100%
		50132														local capital and
		50133														special license
		50134														j. Foreign capital

Sample of Business Field open with conditions

Health Sector



No.	Business fields	KBLI	Conditions										Details of Conditions				Remark
			a	Ъ	С	d	e	f	g	h	i	j	С	d	e		
1.	Pharmaceutical Industrial		-	-	1	-	-	-	-	-	-	-	Maximum 75%	-		а.	Reserved for
	Business:												13.4				Micro, Small,
	- Raw Material Medicine	21011															Medium
	Industry																Enterprises, and
	- Patent Medicine Industry	21012														h	Cooperatives Partnership
2.	Business and Management	70209		_	V		-	-	-	_	_		Maximum	-		ı	Foreign Capital
2.	Consulting Industry (Hospital	10203	-	-	'	-	-	-	-	-	-	-	67%				Ownership
																d.	Certain location
	Management Service)				L,			L								e.	Special license
3.	Calibration Testing, Health	71204	-	-	٧	-	-	-	-	-	-	-	Maximum 49%	-		f.	100% local capital
	Equipment Maintenance and															g.	Foreign Capital and
	Repair Service																Location
4.	Acupuncture Service	86901	-	-	1	-	-	-	-	-	-	-	Maximum	-			Ownership
													49%			h.	Special license and
_		0.0003	_										Maximum				foreign capital
5.	Supporting Health Service	86903	-	-	٧	-	-	-	-	-	-	-	67%	-			ownership
	(Assistance Service in Health															i.	100% local capital
	Assistance Evacuation and Patient																and special license
	Evacuation in Emergency															j.	Foreign capital
	situations)																ownership requirement and/or
6.	Drug Producer (Pharmaceutical	21012	-	-	-	-	√	-	-	-	-	-	-	-	Special		location for capital
	Industry):														License		investment from
	,/-																

Sample of Business Field open with conditions



Public Work Sector

No.	Business fields	KBLI	Conditions Details of Conditions									Remark				
INO.	Dusiliess fields	KDLI	a b c d e f g h i					i	i	С	d	Remark				
1.	Construction Service		1	-	-	-	-	-	-	-	-	-		-	e	a. Reserved for
	(Construction Implementation															Micro, Small,
	Service) using Simple Technology															Medium
	and/or Low Risk and/or Work															Enterprises and
																Cooperatives
	Value up to Rp. 1.000.000.0000,-:															b. Partnership
	- Cleaning and Preparing Land	41011														c. Foreign Capital
	Work for One or Two Storey															Ownership
	Buildings															d. Certain location
		41012														e. Special license
	- Construction work for	41013														f. 100% local
	warehouse or industrial plant															capita1
	- Construction work for	41014														g. Foreign Capital
	Commercial Building															and Location
	- Construction work for Health	41015														Ownership
	Facility Building															h. Special license
	- Construction work for	41016														and foreign
		41010														capita1
	Education Facility Building															ownership
	- Construction work for Hotel,	41017														i. 100% local
	Restaurant and the like															capital and
	- Construction work for Public	41018														special license
		41010														j. Foreign capital
	Entertainment Facility															ownership



General Facilities and Incentives

Taxes

Tax Allowance:

Based on Government Regulation No. 1 Year 2007 jo. No. 62 Year 2008 jo.No. 52 Year 2011:

- ✓ Reduction of net income for 30% from total amount of investment, charged in 6 year with each 5% per year.
- ✓ Depreciation and amortization accelerated to fixed intangible assets (building and non-building)
- ✓ Income Tax on dividends paid to foreign tax subject to 10% or a lower rate according to double taxation avoidance agreement
- ✓ Compensation for losses of more than 5 years but not more than 10 years.

Tariff reduction on Income Tax:

Based on Government Regulation No. 81 Year 2007:

✓ Reduction in income tax rates 5% of the highest level (from 25% → 20%) if at least 40% of the total paid-up shares are traded on Indonesia's stock exchanges or paid-up shares publicly owned for at least 300 party.

Continued



Taxes

Tax Holiday:

Based on Ministry of Finance Regulation Number 130/PMK.011/2011, 2011:

- ✓ Tax exemption for a period 5 to 10 years after a company or project begins commercial production (100% realization and have the permanent lisence/IUT). Following this period, could offer an additional 50% corporate income tax reduction for 2 years after the tax holiday period (12.5 % of income tax for 2 years).
- ✓ Five priority business sectors: basic metals, petroleum refineries and/or basic organic chemicals derived from petroleum and natural gas, machinery industry, renewable resources industry, and telecommunications equipment industry.
- ✓ The requirements are: minimum investment Rp. 1 trillion; having been legalized at least 12 months before the Regulation on Tax Holiday been issued; and must deposit at least 10% of the proposed investment in an Indonesian Bank.

Continued



Import Duty Based on Ministry of Finance Regulation No. 176/PMK.011/2009 Jo Ministry of Finance Regulation No. 76/PMK.011/2012

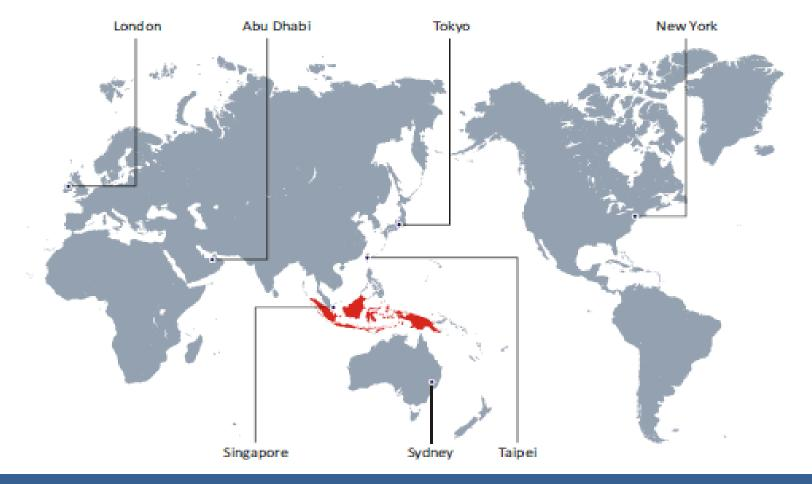
- Exemption of import machinery, goods and materials for business activities in the field of industry that produces goods and / or industries that produce services for new project as well as expansion projects. Term of import 2 years and it can be extended.
- Exemption of import machinery, goods and materials given as long as:
 - ✓ Not yet produced domestically
 - ✓ Produced in the country but do not meet the required specifications, or
 - ✓ Have been produced within the country but not yet sufficient for industry needs

Other Incentives

Various investment incentives or facilities will be provided by local governments, based on Government Regulation Number 45 Year 2008 On Guidelines for Granting Incentives and Grants Ease Investment in the Region.

The Investment Coordinating Board of the Republic of Indonesia





THANK YOU

CONTACT US

BAAND KOORDINASI PENANAMAN MODAL (BKPM)

Jl. Jend. Gatot Subroto No. 44, Jakarta 12190

P.O. Box 3186, Indonesia P:+62 21 5292 1334

F:+62 21 5264 211

E: info@bkpm.go.id

remarkable Indonesia

© 2011 by Indonesian Investment Coordinating Board. All rights reserved